
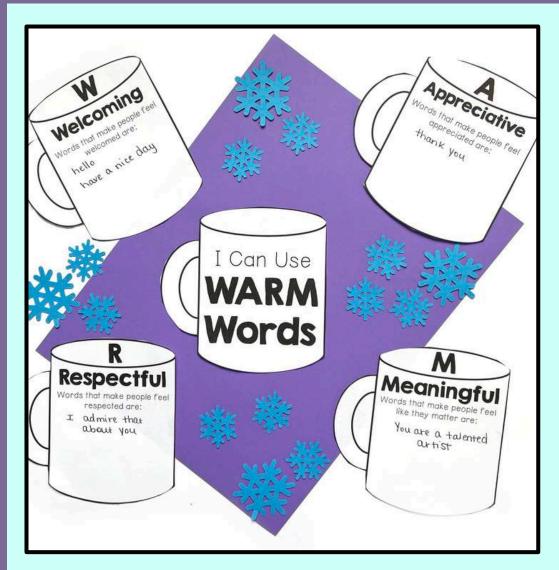
Use these activities to teach your students about kindness and empathy this winter!



Perfect For:


- Character education lessons or small groups
- Empathy lessons or small groups
- With students who could benefit from using kind words
- With students who could benefit from considering the feelings/emotions of others
- During morning meetings or community building in your classroom

WARM WORDS BOOKLET



Students will identify words they can use that are welcoming, appreciative, respectful and meaningful!

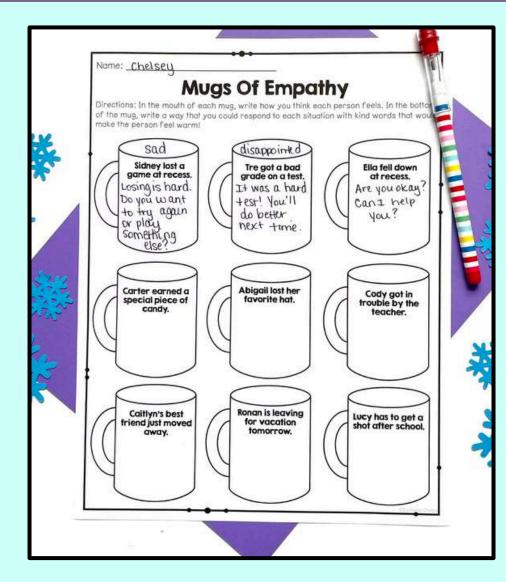
BULLETIN BOARD DISPLAY



Students will think of warm words that they can use with others. Students will write their words on their mugs, and can decorate their mugs if desired.

Once they are finished, the mugs can be cut out and used as a bulletin board display.

EMPATHY MUGS WORKSHEET



Students will look at scenarios and read about the experiences of 9 people. Students will then decide how each person feels, and what they could say to make the person feel warm.

INCLUDES GOOGLE SLIDES

These empathy & kindness activities are also provided in a digital format to support educators doing distance learning or looking to incorporate technology into their lessons!

WARM Words	_			WARM Wo
Scenarios	Sidney How might she lost a reel?	Carter How might he earned reel?	Tre got How might he a bad feel?	Booklet
Directions:	game Type Here	a special Type Here	grade Type Here	Directions:
	recess.	candy.	test.	Respond to the
Read through each scenario. Then, on the	What could you say?	What could you say?	What could you say?	in the mugs. Then, drag the
right side of the mug,	Type Here	Type Here	Type Here	over one at a ti
write how you think the person might be				make a bookle
feeling.				The "M" is lock
At the bottom of the	Ella fell How might she	Abigail How might she	Cody got How might he	place. So, start "R" mug and dr
nug, write a way that	down feel? at Type Here	lost her rael? Favorite Type Here	in trouble feel? by the Type Here	top of the "M" n
you could respond to each situation with kind	recess. Type Here	hat. Type Here	teacher. Type nere	drag the "A" mi
each situation with kind words that would make	What could you say?	What could you say?	What could you say?	of that, then "W cover mug in th
the person feel warm!	Type Here	Type Here	Type Hore	right corner.
				To look at your
				drag the mugs
	Coltiyn's How might also	Ronan is How might	Lucy has How might	their original pl then re-stack th
	friend Yesi? just Type Here	vacation Type Here	to get a she reel? shot after Type Here	desired!
	moved away.	tomorrow.	school.	
	What could you say?	What could you say?	What could you say?	
	Type Here	Type Hero	Type Here	



WHAT PEOPLE ARE SAYING...

"My students loved this resource. It was easy for me to prep!" –Kara M. "Used this activity with my social group and it was so fun - thank you!" _Julia B.

"Your products are incredible! I am using them as part of my morning meeting and dens lessons. The students are really building excellent social skills. Way to go!"– Colleen C.

WANT MORE WINTER RESOURCES? BUNDLE & SAVE!



These activities are a part of a bundle that includes 11 winter themed SEL and counseling resources. They will help you celebrate Christmas, New Year's, Valentine's Day, and the winter season with your students!

SEE THE BUNDLE HERE