Why Should I Use Scoot Games?

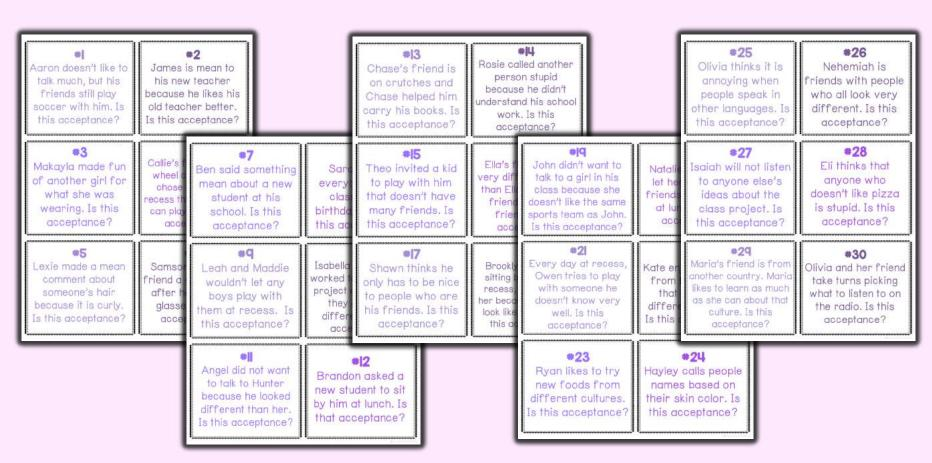
- Scoot games allow students to get up and moving while they learn!
- Use the answer key to quickly gage student knowledge before or after they learn about the topic.
- Students will look at different scenarios, and see how the topic presents itself in various ways.

How Do I Use Scoot Games?

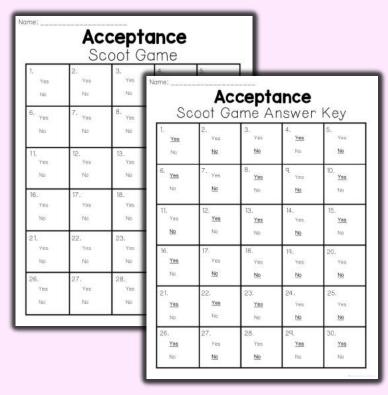
- Cut out each of the 30 question cards, and post them throughout the room.
- Each student will receive a grid, and travel from spot to spot answering the question at their spot and recording it in the corresponding block.
- After about 30 seconds, the teacher will yell "SCOOT!" which means that the kids move on to the next spot.
- This game is intended to be fast-paced to keep kids moving and interested!
- After the kids finish each station, you can review the answers as a large group, or they can turn in their papers so that you can get a better idea of their understanding!

Includes 30 Task Cards!

Students will travel throughout the room looking at the scenarios and deciding whether or not they are examples of acceptance!



Includes answer grid, answer key and poster!



Students will record their answers in the answer grid as they work through the task cards!



Poster can be used during activity or displayed in your classroom or office!

What others are saying...

"Students were put in pairs to complete this.
There were a lot of great discussions!"

- Sara D.

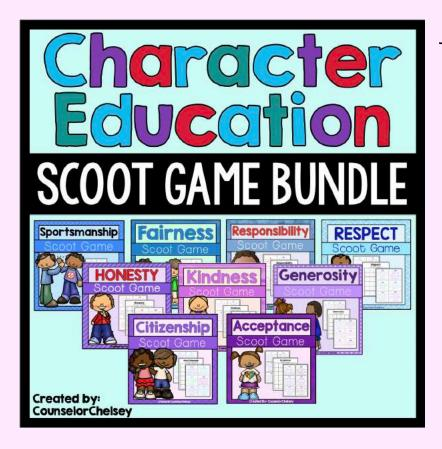
"My students love scoot.

This was a well planned lesson that had great questions with opportunity for reflective thinking."

—Lauren K.

"The kids really enjoyed this scoot game and it helped explain and demonstrate acceptance. Thanks for the great game!" —Katie A.

Love Using Scoot Games? Bundle & Save!



This resource is a part of a bundle that includes 9 scoot games focused on character education.
Students will learn about sportsmanship, fairness, respect, responsibility, kindness and more!

See The Bundle Here